

## **FAST FACTS**

## **SPRING 2018**

#### **HEADCOUNT ENROLLMENT**

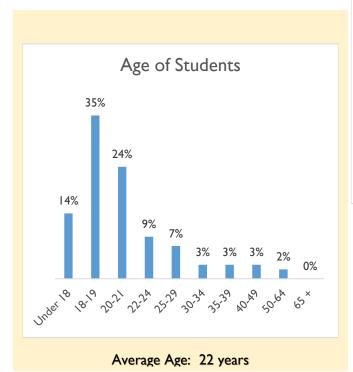
1,575

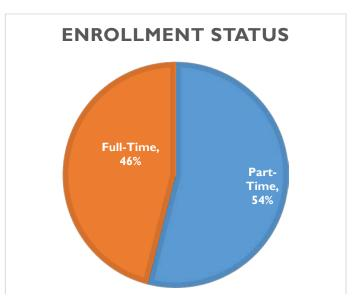


51% Female 43% Male

#### **RACE OF STUDENTS**

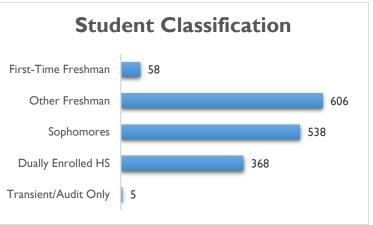
BLACK	.24%
WHITE	73%
2 OR MORE RACES	1%
OTHER/UNKNOWN	2%





#### **Credit Hours Produced**

Status	Headcount	<b>Credit Hours</b>
Full-time	728	10,090
Part-time	847	4,977
Totals	1,575	15,067



### **Residency Status of Students**

Out-of-State
Residency
(2%)

In-State
Residency
(98%)

Data Sources: Alabama Community College System Data Access and Exchange (DAX)

National Center for Education Statistics (NCES) Integrated Postsecondary Education System (IPEDS)



## **FAST FACTS**

## **SPRING 2018**

## Percentage of Students Receiving Financial Aid

*79%* 

#### **Title IV Financial Aid**



# Percentage of Students Receiving Title IV Aid 49%

Title IV Aid	# of Awards	Average Award
Pell Grant	681	\$ 2,194
Supplemental Educational Opportunity Grant (SEOG)	39	\$ 300
Direct Loans	296	\$ 2,894

## Career-Tech Dual Enrollment Scholarships

\$151,107

243 High School Students Average Scholarship Award - \$622

#### **Athletic Aid**

Baseball

- 24 Scholarship Awards
- Average Scholarship \$3,980
- Total Scholarship Awards \$ 95,529

Golf

- 8 Scholarship Awards
- Average Scholarship Award \$2,860
- Total Scholarship Awards \$22,879

Softball

- 17 Scholarship Awards
- Average Scholarship Award \$ 2,507
- Total Scholarship Awards \$ 42,624

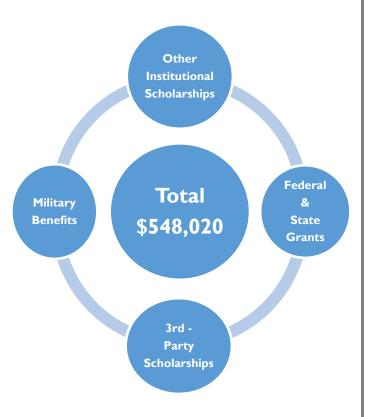
Womens Tennis

- 9 Scholarship Awards
- Average Scholarship Award \$3,141
- Total Scholarship Awards \$ 28,272

Athletic Managers

- 3 Scholarship Awards
- Average Scholarship Award \$2,368
- Total Scholarship Awards \$7,104

#### **Other Sources of Aid**



Data Sources: Alabama Community College System Data Access and Exchange (DAX)

National Center for Education Statistics (NCES) Integrated Postsecondary Education System (IPEDS)



## **FAST FACTS**

## **SPRING 2018**

#### **DEGREES AND CERTIFICATES AWARDED**

July 1, 2015 - June 30, 2016



ASSOCIATE DEGREES (AS, AAS, AOT) 253

CERTIFICATES 55

SHORT-TERM CERTIFICATES 180

#### **Retention Rates**

First-time, full-time students who returned from Fall 2016 to continue their studies in the Fall 2017

Full-Time Rate 63% Part-Time Rate 40%

#### **Graduation Rate**

First-time, full-time students who began in Fall 2013 and completed their program within 150% of the normal time to complete their program

22%

#### **Transfer-Out Rate**

First-time, full-time students who began in Fall 2013 and transferred to another institution

24%

### **College Mission**

Central Alabama Community College promotes student success in comprehensive and diverse academic and career learning environments to advance quality of life through economic, community, and workforce development.

#### **Locations**



## OTHER SIGNIFICANT DEMOGRAPHICS

(Spring 2018)

First generation	
to attend college	.44%
Single parents	5%
Veterans/Dependents of	
Veterans	2%

Data Sources: Alabama Community College System Data Access and Exchange (DAX)

National Center for Education Statistics (NCES) Integrated Postsecondary Education System (IPEDS)